TIME RELAY, MULTIFUNCTION, MULTIVOLTAGE AND MULTISCALE, PLUG-IN AND FLUSH-MOUNT VERSION 48X48MM, 24...240VAC/DC



Product designation			Time relay
Product type designation			L48M
General characteristics			
Description			Multifunction time relay, multiscale and multivoltage
Function			Multifunction
Supply circuit			0.4 0.40\/.4.0/D.0
Rated auxiliary supply voltage Us			24240VAC/DC
Rated auxiliary supply voltage Us			
AC			
	min	VAC	24
	Max	VAC	240
DC		_	
	min	VDC	24
	Max	VDC	240
Rated frequency		Hz	50/60
Operating voltage range			0.851.1 Us
Maximum power consumption / dissipation		W	6VA
Immunity time for microbreakings		ms	≤40
Timing circuit			
Time setting range			0.05s10min
Setting accuracy		%	±5
Repeat accuracy		%	±0.5
Influence of voltage variation		%	±0.5
Resetting time			
	During timing	ms	≥100
	Elapsed time	ms	≥65
Relay outputs			
Number of relays		Nr.	2
Contact arrangement			2 delayed C/O
Maximum switching voltage		VAC	250
IEC Conventional free air thermal current Ith		Α	5
UL/CSA and IEC/EN 60947-5-1 designation			B300
Insulation (input-output)			
Rated insulation voltage Ui		V	250
Power frequency withstand voltage		kV	2
Operations			
Mechanical life		cycles	30000000
Electrical life (with rated load)		cycles	100000
Ambient conditions			
Temperature			

Operating temperature

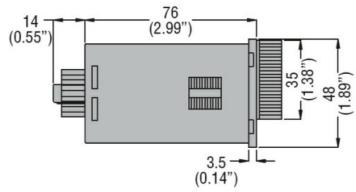
min °C -10 max °C +60

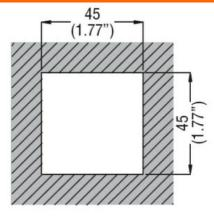


TIME RELAY, MULTIFUNCTION, MULTIVOLTAGE AND MULTISCALE, PLUG-IN AND FLUSH-MOUNT VERSION 48X48MM, 24...240VAC/DC

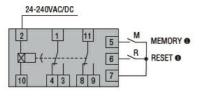
Storage temperature			
	min	°C	-30
	max	°C	+80
Housing			
Material			Self-extinguishing polyamide
Mounting			Plug-in housing with 11-pin socket
Degree of protection			IP40 on front, IP20 terminals
Dimensions (W x H x D)		mm	48 x 48 x 90
Weight	_	g	135
Dimensions [mm (in)]			

48 (1.89)00 00





Wiring diagrams



- T (preset time) = T1+T2 Contacts "M" and "R" are to be volt free (dry).

Certifications and compliance

Compliance

CSA C22.2 n°14 IEC/EN 61812-1

UL508

Certificates

cURus EAC

ETIM classification

ETIM 8.0

EC001439 -Timer relay